/ / / / / / / / / / /// / / / / 11111111 / // /////////////

COMPASS

November 2022

Washington Township Market Insights

Washington Township

NOVEMBER 2022

UNDER CONTRACT

17 Total Properties



\$619K Median Price

-29% Decrease From Nov 2021

8% n Increase From Nov 2021 25% Increase From Nov 2021 -30%

Properties

26

Total

UNITS SOLD

Decrease From Nov 2021 -3% Decrease From

Nov 2021

\$606K

Average

Price

-3% Decrease From Nov 2021

\$557K

Median

Price

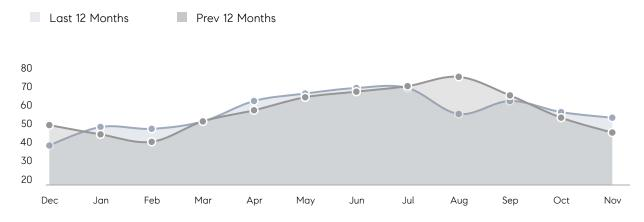
Property Statistics

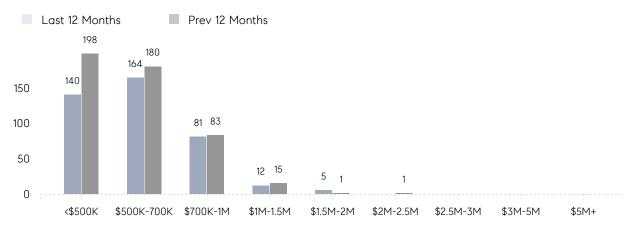
nge
i

Washington Township

NOVEMBER 2022

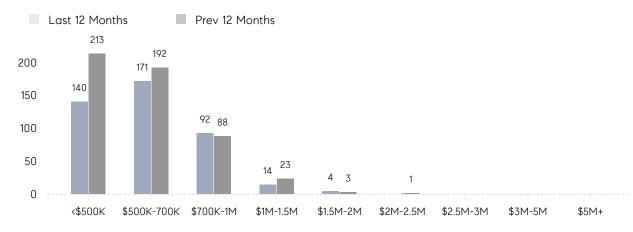
Monthly Inventory





Contracts By Price Range

Listings By Price Range



COMPASS

 \sim \sim \sim \sim \sim / / / / / / / //// | | | | | / ------

Compass makes no representations or warranties, express or implied, with respect to future market conditions or prices of residential product at the time the subject property or any competitive property is complete and ready for occupancy or with respect to any report, study, finding, recommendation or other information provided by Compass herein. Moreover, no warranty, express or implied, is made or should be assumed regarding the accuracy, adequacy, completeness, legality, reliability, merchantability or fitness for a particular purpose of any information, in part or whole, contained herein. All material is presented with the understanding that Compass shall not be deemed to provide legal, accounting or other professional services. This is not intended to solicit the purchase or sale of any property. Any and all such warranties are hereby expressly disclaimed. Equal Housing Opportunity.

© Compass. All Rights Reserved. This information may not be copied, used or distributed without Compass' consent.